# Polyhedral Compilation for Racetrack Memories

Asif Ali Khan, Hauke Mewes, Tobias Grosser Member, IEEE, Torsten Hoefler Member, IEEE and Jeronimo Castrillon, Senior Member, IEEE

Abstract—Traditional memory hierarchy designs, primarily based on SRAM and DRAM, become increasingly unsuitable to meet the performance, energy, bandwidth and area requirements of modern embedded and high-performance computer systems. Racetrack Memory (RTM), an emerging non-volatile memory technology, promises to meet these conflicting demands by offering simultaneously high speed, higher density, and nonvolatility. RTM provides these efficiency gains by not providing immediate access to all storage locations, but by instead storing data sequentially in the equivalent to nanoscale tapes called tracks. Before any data can be accessed, explicit shift operations must be issued that cost energy and increase access latency. The result is a fundamental change in memory performance behavior: the address distance between subsequent memory accesses now has a linear effect on memory performance. While there are first techniques to optimize programs for linear-latency memories such as RTM, existing automatic solutions treat only scalar memory accesses. This work presents the first automatic compilation framework that optimizes static loop programs over arrays for linear-latency memories. We extend the polyhedral compilation framework Polly to generate code that maximizes accesses to the same or consecutive locations, thereby minimizing the number of shifts. Our experimental results show that the optimized code incurs up to 85% fewer shifts (average 41%), improving both performance and energy consumption by an average of 17.9% and 39.8%, respectively. Our results show that automatic techniques make it possible to effectively program linear-latency memory architectures such as RTM.

*Index Terms*—Compiler optimization, polyhedral compilation, loop transformation, tensor contraction, layout transformation, racetrack memory, domain wall memory, shifts optimization

#### I. INTRODUCTION

T HE memory system is an essential component of any computer system. The rapid increase in the number of cores per processor in the last decade puts tremendous pressure on memory system designers to increase memory capacity and improve memory system performance at a rate proportional to the increase in core count. This, however, is highly constrained by the technological scaling, high leakage, and refresh powers of conventional SRAM and DRAM technologies. In the embedded domain where area and power budgets are restricted, the efficient design of the memory system becomes particularly challenging. To fill this void and catch up with the development in compute capabilities, various new memory technologies have been proposed of late, including

T. Grosser and T. Hoefler are with ETH Zürich, Switzerland. (email: tobias.grosser@inf.ethz.ch, htor@inf.ethz.ch

ferroelectric RAM (FeRAM), phase change memory (PCM), spin transfer torque (STT-RAM), resistive RAM (ReRAM) and racetrack memory (RTM) also known as domain wall memory [1]–[5]. While all these new technologies, being non-volatile, are highly energy efficient, most of them have large cell sizes, limited durability, and high write latencies, restricting their applicability in embedded devices. RTM, on the other hand, presents a favorable option that not only offers SRAM comparable access latency but also promises to pass the density barrier (satisfying the area constraint), and avoid the memory power wall [6]. A direct comparison of the RTM device features to other prominent memory technologies is presented in [7].

The fundamental benefit of RTM over other technologies comes from its ability to store multiple data bits - up to 100 - per cell [5], [7]. A cell in RTM is a magnetic nanowire (track) that densely packs data-bits in the form of magnetic domains separated by domain walls and is associated with one or more *access ports*. Accessing a data bit from the nanowire requires *shifting* and aligning it to a port position. These shift operations in RTM not only induce energy overhead but also make the access latency location-dependent (up to 26-fold latency penalty [8]). Various architectural optimizations and data placement solutions have been proposed to mitigate the number of RTM shifts. However, there exists no compilation framework that automatically generates efficient code for RTM-based systems. Traditional spatial locality optimizations thoroughly studied for mainstream (random access) technologies, do not suffice for these linear-latency memories. We identify a new kind of spatial locality called minimal-offset *locality* which is offset sensitive, and optimize it so that the offset distance in subsequent memory accesses is minimized.

In this paper, we present extensions to LLVM's polyhedral loop optimization framework *Polly* [9] to cater for RTMs. We introduce optimization passes that improve the minimaloffset locality by enabling back and forth accesses to memory locations, thus minimizing the number of shifts. The RTM passes can be enabled together with the default Polly optimizations for data locality and parallelism or in stand-alone mode. We demonstrate the efficacy of our framework on the *PolyBench* [10] and *COSMO* [11] kernels, which represent a good mix of compute and memory intensive kernels. Our proposed framework uses existing and newly developed memory passes to analyze the memory access pattern of a program and automatically transforms both the loop structure and the data layout to minimize the RTM shifts.

Our contributions are:

1) We introduce an RTM-specific memory analysis that examines the memory access pattern of a program and

Manuscript received April 18, 2020; revised June 12, 2020; accepted July 6, 2020. This article was presented in the International Conference on Compilers, Architecture, and Synthesis for Embedded Systems 2020 and appears as part of the ESWEEK-TCAD special issue.

A. A. Khan, H. Mewes and J. Castrillon are with the Chair for Compiler Construction at TU Dresden, Germany. (email: asif\_ali.khan@tu-dresden.de, hauke.mewes@mailbox.tu-dresden.de, jeronimo.castrillon@tu-dresden.de)

identifies potential loop candidates for transformations. The analysis looks for memory accesses that can potentially be optimized by changing their access order and passes on the information to the schedule optimizer.

- We present optimizations that transform a program's loop structure and data layout to reduce large address jumps between subsequent memory accesses.
- We integrate our analysis and transformation passes in LLVM Polly to make an end-to-end automatic compilation framework for RTM-based systems.
- 4) We evaluate our framework on a rich set of benchmarks and perform a detailed performance/energy consumption analysis of the transformed programs.

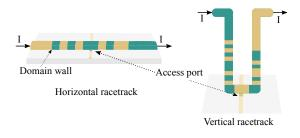
Our experimental results show that our framework can reduce the number of shifts by up to 85% in 62.5% of the cases which on average improves the RTM performance and energy consumption by 17.9% and 39.8%, respectively.

## II. BACKGROUND

This section explains the RTM principle, cell structure, and overall architecture. Further, it provides background on the elements of the polyhedral model relevant to this work.

# A. Racetrack Memory

The nanowires in RTM can be organized horizontally or vertically on the surface of a silicon wafer as depicted in Fig. 1. Each wire in RTM stores K bits and is associated with an access port usually made up of a *magnetic tunnel junction* (MTJ) transistor. While there may be more than one access port per track, there are always less than the number of domains due to the larger footprint of the access transistor. In our case, we consider the highest density RTM architecture and thus assume one port per track. The access latency of RTM also depends on the velocity with which domains move inside the nanowire, which in turn depends on the shift current density as well as the number of domains per nanowire.





The RTM nanowires are grouped together to form *domain* wall block clusters (DBCs) which are basic building blocks of an RTM array [7], [12], [13]. The hierarchical organization of RTM, similar to other technologies, consists of ranks, banks, and subarrays as illustrated in Fig. 2a. As for the data storage, each DBC comprising T nanowires stores data bits in an interleaved fashion which facilitates parallel access of all bits belonging to the same data word. Access ports of all nanowires in a DBC point to the same location and domains can be moved together in a lock-step fashion as shown in the figure.

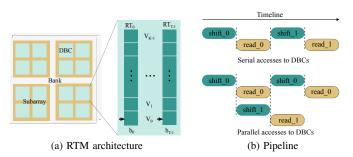


Figure 2. An overview of the RTM architecture. A DBC consists of T (e.g., 32) nanowires and stores K (e.g., 64) T-bit words in a bit-interleaved fashion. The figure on the right shows parallel accesses to DBCs for improved bandwidth utilization and hiding shift latency.

## B. Polyhedral Compilation

The polyhedral model is a mathematical framework for describing programs consisting of affine loop nests and affine accesses. It can express potentially complex loop transformations as a single affine function and can optimize all programs that satisfy the following properties. The program has code regions with static control, also referred to as *static control parts* (SCoPs) [14], [15], loop bounds are affine expressions of the surrounding loop variables, each loop has exactly one induction variable, and the SCoP statements operate on multi-dimensional arrays with indices being affine functions of the loop variables and parameters.

The polyhedral model has three major components: iteration domain, access relation, and schedule. To explain them we consider the SCoP in Listing 1 as a running example.

	<pre>for (int i = 0; i &lt; I; i++) {</pre>
	<pre>for (int j = 0; j &lt; J; j++)</pre>
R:	C[i][j] *= beta;
	for (int $k = 0; k < K; k++)$
	<b>for</b> ( <b>int</b> j = 0; j < J; j++)
S:	C[i][j] += alpha * A[i][k] * B[k][j]; }

# Listing 1: GEMM kernel from PolyBench [10]

1) Iteration Domain: The iteration domain  $(\mathcal{D})$  of a statement is the set of its dynamic instances during execution. This corresponds to a vector space having dimensionality equal to the depth of the loop nest and where each point in the space represents a statement instance with coordinates reflecting the values of the iteration variables. For the example in Listing 1, the iteration domain of statement S is:

$$\mathcal{D}_S = \{ S(i,k,j) \mid 0 \le i < I \land 0 \le k < K \land 0 \le j < J \}$$

where i, k, and j represent iteration variables while I, K, J are global (structure) parameters.

2) Access Relation: The memory access relation links statement instances to the array elements on which they operate. The relation corresponds either to a read or a write, represented by two sets ( $\mathcal{R}$ ,  $\mathcal{W}$ ). The relations for S in the example are:

$$\mathcal{R}^{S} = \{ S(i,k,j) \to A(i,k) \} \cup \{ S(i,k,j) \to B(k,j) \}$$
$$\cup \{ S(i,k,j) \to C(i,j) \}$$

$$\mathcal{W}^S = \{ S(i,k,j) \to C(i,j) \}$$

*3)* Schedule: A schedule assigns a logical time-stamp in the form of a tuple to each statement instance. Statements are then scheduled in the lexicographical order of the tuples. The original schedule for the running example is:

$$\{ S(i,k,j) \to (i,1,k,j) \} \cup \{ R(i,j) \to (i,0,j,0) \}$$

which specifies that for any given combination of values of i, k, j statement R will be executed before statement S.

4) Schedule Trees: Schedules in polyhedral compilers are represented in different ways depending on how they are computed. Most scheduling algorithms compute schedules in a recursive way with each level computing a partial schedule. A partial schedule is a (piecewise) quasi-affine function. The overall schedule is then obtained by concatenating all partial schedules. Considering this, Verdoolaege et al. [16] argued that representing schedules with explicit tree-like structures is not only more natural but also more practical and proposed *schedule trees* (current schedule representation in Polly). Nodes in the schedule tree can be one of the following types.

- *Domain* is typically the root of the tree and represents the iteration domain.
- Band holds partial schedules.
- *Filter* puts restriction on the iteration domain, i.e., selects a subset of statement instances from the outer domain.
- Sequence enforces order on children nodes. Only Filter nodes can be children of a sequence node.
- *Set* is similar to Sequence node but children nodes may be executed in any order.
- Mark allows the user to mark subtrees in the schedule.

5) The Polyhedral Affine Scheduler: The default affine scheduling algorithm in Polly - named as isl scheduler is inspired by Pluto [15] and is implemented in the isl library [17]. It transforms an input program for different optimization objectives while considering the architectural features of modern processors. Similar to Pluto, it aims at maximizing temporal locality and parallelism while preserving program semantics. However, it offers different groups of relations such as validity relations, proximity relations, and coincidence relations that make it more powerful and enables more (targetspecific) optimizations. The isl scheduler provides support for various loop transformations such as loop fusion, distribution, and (multi-level) parallelism by operating on the datadependence graph and using different groups of relations. It provides a thorough analysis of the memory accesses and their dependencies and offers a unified model to maximize temporal and spatial locality while avoiding false-sharing. Using its rich set of features, it can generate efficient schedules for modern multi-core CPU and GPU targets.

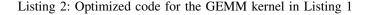
# C. Motivation

The memory performance of an application primarily depends on how well temporal and spatial locality is exploited. For kernels such as gemm (cf. Listing 1) and stencils (cf. Sec. III) that generally exhibit high spatial locality, techniques such as tiling can be used to improve their temporal locality by splitting large size arrays into blocks that fit in the on-chip memories (cache, scratchpad). If all tiles for the gemm kernel are loaded in a mainstream on-chip memory, the latency of the next access depends upon whether the data is in the same cache block (irrespective of the exact position/offset inside the block) or not. In case the next access references a new cache block, its location inside the memory does not affect the access latency. The gemm kernel within a tile can be computed in many different orders without affecting the performance. Specifically, long strides do not hurt the performance.

The performance and energy consumption of RTM depends on an application's minimal-offset locality, since the offset distance in subsequent accesses determines the number of shifts required to access the data. Since a single shift operation is almost as expensive as a read operation (cf. Table I), long jumps within DBCs (consecutive accesses to locations that are far from each other) can lead to significant performance degradation. In the worst case, shifting can make RTMs up to  $(K - 1) \times$  slower while in the best-case scenario, they can outperform SRAM by more than 12% [8]. In this work, we specifically focus on optimizing within DBC accesses to avoid long jumps and maximize the minimal-offset accesses.

As an example, let us assume that all rows of A, B, and C are stored in separate DBCs and the access ports in all DBCs initially point to location 0. For larger row sizes, conventional tiling can be used to split them into blocks that fit in DBCs. For i = k = 0, the innermost j loop will incur J-1 shifts each in DBCs storing row-0 of both matrices A and C. However, for the next iteration of loop k, the access ports in both these DBCs need to be reset to location 0, incurring another J-1shifts without doing any useful work. These overhead shifts amount to 50% of the overall shifts in the gemm kernel which can be prevented if we change the memory access order. For instance, the order of memory accesses generated by the code in Listing 2 cuts the number of shifts to roughly half compared to the code in Listing 1. Further optimizations such as parallel accesses to DBCs and preshifting can be applied on top of our optimizations to overlap the access and shift latencies in different DBCs, improving the performance and bandwidth efficiency (cf. Fig. 2b). Similarly, with prefetching, the access latency can be overlapped with the operation latency [18].

```
for (int i = 0; i < I; i++)
for (int j = 0; j < J; j++)
C[i][j] *= beta;
for (int k = 0; k < K; k++)
if ((i % 2) + (k % 2) != 1)
for (int j = 0; j < J; j++) // forward
C[i][j] += alpha * A[i][k] * B[k][j]
else
for (int j = J - 1; j >= 0; j--) // backward
C[i][j] += alpha * A[i][k] * B[k][j]
```



# III. PROGRAM TRANSFORMATIONS FOR RTMS

This section presents a high-level overview of the overall compilation flow and describes our proposed loop and

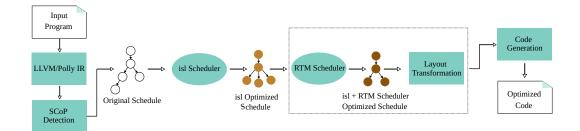


Figure 3. A high-level overview of the overall compilation flow

layout transformations to generate efficient code for RTMs. Polyhedral codes operate on array accesses and can be transformed to improve spatial locality. However, array regions are often accessed more than once (e.g., in stencils) which requires undoing shifts as illustrated in Sec. II-C. We explain our mechanism of identifying such patterns in a program and subsequently elucidate on our loop transformations. The section closes with an analysis of the correctness of the transformations and their current limitations.

#### A. Overall Compilation Flow

Fig. 3 presents a high-level overview of the compilation flow. Our transformations are independent passes that does not affect the front-end and back-end optimizations of LLVM. Polly takes the LLVM IR, preprocesses it, builds SCoPs (if any), performs dependence analysis, and computes the schedule tree. This original schedule can be further optimized using the default isl scheduler [19] in Polly. We place the isl scheduler before our transformations because we expect standard optimizations (cf. Section II-B5) to improve the reach of our transformations. Also note that the isl scheduler applies transformations from scratch and could thus not start from a partially optimized scheduler (e.g., after our RTM Scheduler). The RTM scheduler (cf. Section III-B), similar to the isl scheduler, takes the dependence analysis and the schedule tree and returns a modified schedule tree representing a shiftsoptimized schedule. After the RTM scheduler, we perform layout transformations (cf. Section III-C) that further reduce shifts, in particular for loops with dependencies. The Polly backend then translates the modified schedule tree into an AST and ultimately to LLVM IR.

## B. Schedule Transformations for RTMs

Let us consider the simple kernel in Listing 3 from the horizontal diffusion stencil in the COSMO model – an atmospheric model used for climate research and operational applications by various meteorological services [11]. Let us assume that each DBC stores exactly one row of an array and access ports in all DBCs point to location 0. To compute the resulting array lap, each row in array in needs to be accessed 3 times (i - 1, i, i + 1). In general, since several statement instances access the same memory location, the loop nest exhibits potential for data-reuse (locality). However, from the RTM perspective, the longer delays required for resetting access ports may adversely affect both the performance and the energy consumption, offsetting the locality benefits.

```
for(int i = 1; i < I - 1; i++)
for(int j = 1; j < J - 1; j++)
R1: lap[i][j] = in[i][j] + in[i+1][j] +
→ in[i-1][j] + in[i][j+1] + in[i][j-1];</pre>
```

Listing 3: Simplified stencil for horizontal diffusion from the COSMO model

The long delays in RTM could be circumvented by enabling two-way accesses to array in as shown in Fig. 4. The bidirectional accesses in in are generated from the optimized code shown in Listing 4 which reduces the number of RTM shifts by around 40% (the original code incurs approximately  $(3 \times J + 2 \times J) \times I$  while the transformed code needs only  $(3 \times J) \times I$  shifts). To be able to generate this optimized code, we first need to identify potential targets, i.e., array in and loop j in this case, by analyzing the memory access pattern and subsequently change the order of memory accesses so that long shifts are avoided. For the example, this means that the execution order of all statement instances in the j loop needs to be reversed for every second iteration of the outer loop *i*. Since the alternation decision is based on the value of i, we name it alternation base (AB) in the rest of this paper while loop j is referred to as the *alternation candidate* (AC). Note that there can be more than one AC(s) and AB(s) in any given *n*-deep loop nest where n > 2.

Listing 4: Transformed code for the kernel in Listing 3

The schedule optimizer is shown in Algorithm 1. It takes a SCoP S and dependencies D of a program as input. Assuming that S is not empty, the algorithm extracts the schedule tree from the schedule map and normalizes it (cf. lines 2–3 in Algorithm 1). The normalization step traverses the schedule tree to make sure that each band node (cf. Sec. II-B3) represents exactly one dimension. This eases subsequent operations to annotate band nodes in the tree as AC and AB.

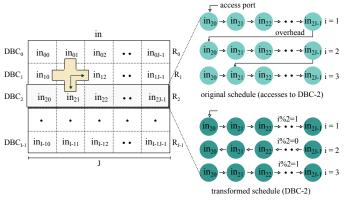



Figure 4. Shifts within a DBC. The figure demonstrates the shifting operation by highlighting one row/DBC (R2/DBC-2) and shows how the access port in the DBC (represented by the arrow) needs to be reset after each iteration of i for the example code in Listing 3. The transformed code in Listing 4 eliminates the overhead shifts by enabling bi-directional accesses.

Analysis for optimization targets: The proposed transformations for bi-directional accesses are only effective in mitigating RTM shifts if an input program has memory regions that are accessed by multiple statement instances. To identify this, we iterate through the access maps of all arrays that are referenced by stmt, and for each map l, check the injectivity (cf. line 7).

In the example, the access map of lap is injective because each of its location is referenced by exactly one statement instance (i.e.,  $R1(i,j) \rightarrow lap(i,j)$ ) while in is not because each in[i][j] is referenced by statement instances (R1(i,j), R1(i-1,j), R1(i+1,j), R1(i,j-1), R1(i,j+1)). If the access function is injective, there is no need for optimization because array locations are accessed only once and the order of accesses may not have a significant impact on the number of shifts.

For non-injective access maps, the algorithm first splits the access map l and groups memory accesses by their loop access order (cf. line 8). Memory accesses in[i][j], in[i][j+1], in[i+1][j] etc. are all of the same loop access order because the order of loop variables in the index expressions does not change while memory accesses in[i][j], in[j][i], in[0][j] for example have different loop order. Each referenced array in the SCoP body can have one or more groups, depending on the loop access order in the accesses. For each group, the algorithm searches for ABs and ACs and annotates them (cf. line 11).

Locating and annotating ACs and ABs: The algorithm identifies the innermost access dimension by dropping all but the last dimension of the access map (dimension j in the example). We name it the innermost index for the rest of the discussion. Note that there can be more than one innermost index in an access map, e.g., in tmp[i][i+j]. To find the AC, we locate the innermost access index in the statement dimensions (cf. line 19). If the innermost index involves more than one dimension, i.e., we get more than one statement dimensions as AC, the algorithm does nothing and moves to the next group (cf. lines 20–21). These kinds of accesses are irregular and alternation for one dimension may negatively impact the number of shifts. In order to mark AC



```
while N is not a Filter node do
23
              N \leftarrow \text{Parent of } N \text{ in } T
24
             if N is a Band node then
                   if schedule dimension of N is in SD then
25
                        AC \leftarrow N
26
                         ACF \leftarrow true
27
                        break
28
         DS \leftarrow compute distance set of statement instances from g^{-1}
29
30
         PAB \leftarrow find potential alternation base loops for g in DS
         while N is not a Domain node do
31
              N \leftarrow Parent of N in T
32
             if N is a Band node then
33
                   if schedule dimension of N is in PAB then
34
                        AB \leftarrow N
35
                        ABF \leftarrow true
36
37
                        break
        return T
38
```

in the schedule tree, we take the schedule tree and traverse it (bottom-up) up to the first band node that has dimension in SD and mark it (cf. lines 22-28).

For the identified AC (j in our example), we search through the remaining statement dimensions (*i* in this case) to find a base for alternation. For this, the algorithm first inverses the access map and sorts the statement instances lexicographically to find the first statement instance. Subsequently, it finds the distance set of all statement instances from the first instance (cf. line 29). In our example, each statement instance R1(i, j) accesses (in(i,j), in(i+1,j), in(i-1,j), in(i,j+1), in(i,j-1))(cf. Listing 3). The computed inversed map gives the information that each memory location in(i,j) is accessed by five instances (R1(i,j), R1(i-1,j), R1(i+1,j))R1(i, j-1), R1(i, j+1)) where R1(i-1, j) is lexicographically minimal. However, since we are only interested in dimensions other than AC, we fix j to 0 and find potential alternation bases from the computed distance set (1,0), (0,0), (2,0) which, in this case, indicates that loop i is to be used as a potential base for alternation (cf. line 30). This is determined by fixing dimensions to zero, one by one, and checking that the resulting set is a non-empty strict subset

of the original distance set. In our example, we have only one remaining dimension i, fixing this to 0 makes it a nonempty strict subset of the original distance set. The algorithm, therefore, selects i as a potential AB.

Similar to the AC, we locate and mark the AB band in the schedule tree (cf. lines 31-37). Note that the traversal of the schedule tree for AB starts from the node above AC to make sure that the AB band is up in the hierarchy in the tree (outer loop of AC). At this point, the algorithm leaves the *AnnotateBand* function and returns the marked schedule tree (cf. line 38).

**Transformation**: In the returned schedule tree, if the AC and AB nodes are marked successfully and the AC band does not carry dependencies i.e., its associated coincidence flag is set to true, all correctness checks are passed and the schedule of the AC band can be safely modified (cf. lines 12-13). The optimizer replaces the schedule of the AC band by creating two partial schedules with distinct domains representing the schedules for forward and backward accesses respectively (cf. lines 14).

For the example codes in Listings 1 and 3, the transformed codes are presented in Listings 2 and 4, respectively. The schedule optimizer eliminates the longer shifts in all array accesses by alternating the inner-most loop j in both kernels.

#### C. Data Layout Transformations

The schedule transformation mitigates the number of RTM shifts by modifying the execution order of statement instances. Generally, such transformations are beneficial and effective in kernels such as the ones in Listings 1 and 3. However, in other cases such as Listing 5, data dependencies in SCoP statements strictly prohibit statement reordering. In this case, Algorithm 1 would make no changes and return the identity schedule. To eliminate the longer RTM shifts in such kernels we propose a layout transformation, similar to those proposed for optimizing stencil computations on SIMD architectures [20].

```
for (int i = 1; i < I - 1; i++)
for (int j = 1; j < J - 1; j++)
a[i][j] = a[i-1][j] + a[i+1][j] + a[i][j-1] +
→ a[i][j] + a[i][j+1];</pre>
```

Listing 5: SCoP example for data layout transformation. The SCoP statement bears data dependencies.

For stencil kernels such as Listing 3, we first find the number of distinct rows (dr) that are accessed in each iteration of i, 3 in the example, and then change the data layout by storing dr-consecutive rows of the original layout in one column in the transformed layout. This means that J (equal to 3 in this example) elements of each row are now distributed across J-DBCs and dr rows across  $dr \times J$  DBCs in total (cf. Fig. 5). In case the number of available DBCs in RTM is less than  $dr \times J$ , techniques such as tiling could be used [20].

For the first complete iteration of the inner loop j, no shifts are required because all elements of the first 3 rows are stored at location 0 in each DBC. For the next iteration, the outer

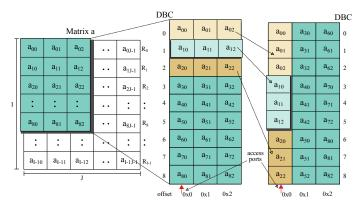


Figure 5. Data layout transformation. Each column in the transformed layout stores 3 rows (clarified with color-coding). In general, each column stores dr rows where dr is determined by the pseudocode in Algorithm 2.

loop increments by one which means all elements in the first *J*-DBCs storing the elements of the 4th row need to be shifted by one, pointing to location 2 now. Note that these elements are stored in the same DBCs which store the elements of row 1. However, since the first row will not be accessed again, there is no need for shifting backwards. Further, DBCs storing rows 2 and 3 can reuse elements without any additional shifting. Access ports in those DBCs are realigned to new elements only when there is no further reuse of the data elements in them. This interleaving of rows and elements across DBCs eliminates long shifts. Every new iteration of the outer loop requires at most one shift in *J* DBCs out of the total  $3 \times J$  DBCs while the inner loop iterations require no shifting.

Algorithm 2 analyzes the memory access pattern to determine dr. Similar to Algorithm 1 and the description in the previous section, we first group memory accesses by array names (cf. line 1). The example code in Listing 5 has only array a. The algorithm then checks injectivity (cf. Sec III-B) and fixes the innermost index to 0 for each non-injective array. This is due to the fact that data is stored in row-major layout in DBCs and the innermost index (in this example j) corresponds to within DBC accesses. For the remaining dimensions (iin this case), we compute the distance set (cf. Sec III-B) which determines the number of distinct rows in the stencil i.e., 3 in our example. The algorithm then applies the layout transformation illustrated in Fig. 5.

Algorithm 2: Layout transformation Input: SCoP as <i>S. dbcs</i>			
	1		
1 L	$\leftarrow$ List of referenced arrays		
2 fo	reach $l \in L$ do		
3	if l has more than one access orders then		
4	return		
5	if <i>l</i> is not injective then		
6	Set the innermost index to 0		
7	Find the distance set		
8	Compute stencil size i.e., dr		
9	Apply memory transformation		

#### D. Correctness and Limitations

A program transformation is only valid if it respects all dependencies. For our alternation transformation in specific,

we use the same constraints that are used for loop parallelization. The isl scheduler already provides information for this which is reused in the RTM scheduler (placed after the isl scheduler, cf. Fig. 3). Since our scheduler can also be run as standalone pass, it also includes a dependency checker to make sure program semantics are preserved.

For a dependence relation D of the form  $(stmt \rightarrow stmt)$ and a schedule map of the form  $(stmt \rightarrow ldate)$  where ldateis a logical-date representing a schedule tuple, we construct a new relation R such that  $R = \{(ldate_1, ldate_2); ldate_1 = D(stmt_1), ldate_2 = D(stmt_2) \forall (stmt_1, stmt_2) \in D\}$  i.e., each element in R represents a tuple of logical-dates and show their relation. Now, if we take the difference of all tuples in R, we end up having a single set L that consists of logical-dates. If the value for a specific loop is zero for all  $ldate \in L$ , it can be safely alternated otherwise we move to the next group.

Note that our transformation operates on SCoP statements and does not optimize across loop nests. For an array accessed in multiple loop nests of the same program, our scheduler optimizes accesses in each loop nest separately. The reason is that the penalty of not optimizing across loop nests is negligible. It boils down to a one-time long shift to align the access port(s).

For our transformations, we assume that the memory subsystem allows us to reason about access locality. In modern computing systems where security is a prime design consideration and the memory subsystem, in particular, is vulnerable to attacks such as bus snooping and memory extraction, memory encryption becomes necessary to protect memory contents. If encryption is performed in software similar to [21], our transformations are unaffected. However, if a memory device uses dedicated hardware for encryption similar to intel SGX [22] or the AMD variant [23], it may not allow reasoning about access locality at the current abstraction layer. For such systems, techniques need to be developed that allow optimization such as ours to be applied at a point where access locality can be reasoned about.

#### IV. RESULTS AND DISCUSSION

This section presents our experimental setup and a description of the evaluated benchmarks followed by an analysis and evaluation of our proposed transformations for RTMs. We first look into the shifts reduction and then analyze the kernels' latency and energy consumption.

#### A. Experimental Setup and Benchmarks

Our transformations are integrated in the LLVM/Polly pipeline (9.0.1). The compilation host is an Intel core i7 (3.8 GHz) processor and 32 GB of memory running Linux Ubuntu (16.04). As target system we use an RTM-based scratchpad memory backed by off-chip DRAM. We use the RTM simulator RTSim [24] in trace-drive mode, with memory traces extracted from Polly. The memory parameters of RTSim are listed in Table I. The latency and energy numbers are extracted from the circuit-level memory simulator Density [25]. The per-access and per-shift latency and energy numbers also include the latency/energy of the peripheral circuitry.

Table IRTM PARAMETERS (256 MB RTM, 32 nm, 32 TRACKS / DBC)

Number of DBCs	$1024 \times 1024$
Domains per DBC	64
Leakage power [mW]	753.9
Write energy [pJ]	576.2
Read energy [pJ]	447.3
Shift energy [pJ]	420.5
Read latency [ns]	12.82
Write latency [ns]	17.57
Shift latency [ns]	11.14
Area [mm <sup>2</sup> ]	78.84

For evaluation, we use two well-known benchmark suites, namely, the standard polyhedral polybench suite and kernels from an atmospheric model COSMO, which is widely used in climate research and operational applications. Polybench consists of 29 applications from different domains including linear algebra, data mining, and stencil kernels [10]. The Consortium for Small-Scale Modelling (COSMO) is a numerical atmospheric model for weather forecasting and large-scale climate modeling used by numerous national meteorological services and academic communities [26]. A central part of the COSMO implementation applies over 150 stencils and operates on 13 arrays on average. However, most of these stencils are not compute-bound. As such, the performance of the model largely depends upon the efficient use of the memory system. We use 3 representative benchmarks of the COSMO model (horizontal diffusion, vertical advection, and fast waves) for evaluating our transformations.

For evaluation purposes, we enable/disable different transformation passes in the compilation flow (cf. Fig 3) and compare the generated code. Concretely, we evaluate the following configurations:

- *identity*: Program with the original identity schedule (baseline), i.e., with transformations disabled.
- *isl*: Program with only the isl optimized scheduler [19], i.e., RTM-specific transformations disabled. This configuration helps us understand the impact of a state-of-theart optimizer, without modifications, on an RTM-based system.
- *rtmst*: Program with the RTM schedule transformations (cf. Sec. III-B) applied directly to the original schedule, i.e., isl scheduler and layout transformations disabled.
- *isl-rtmst*: Program with the isl and RTM schedule transformations enabled.
- *rtm-slt*: Program with the RTM schedule and layout transformations enabled (cf. Sec. III-C).
- *isl-rtm-slt*: Transformed code with the entire compilation pipeline enabled (isl scheduler, RTM scheduler, and lay-out transformation).

# B. RTM Shift Analysis

Fig. 6 presents a summary of the RTM shifts of all configurations across all benchmarks compared to the baseline (*identity*). On average (geometric mean), the (rtmst, rtm-slt, isl, isl-rtmst, isl-rtm-slt) configurations reduce the RTM shifts by (9%, 21.8%, 6.2%, 13%, 30.9%) respectively. Note however that these averages include results of those benchmarks where

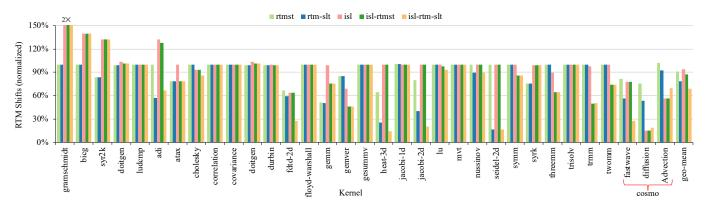


Figure 6. Comparison of RTM shifts reduction in different configurations. All results are normalized to the baseline identity configuration.

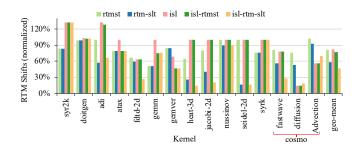


Figure 7. Comparison of RTM shifts reduction in different configurations. All results are normalized to the baseline *identity* configuration. The figure presents only those benchmark kernels where our transformations reduce RTM shifts. For all other kernels, our transformations does not change the original schedule.

no configuration alters the RTM shifts e.g., gesummv, jacobi-1d, ludcmp, mvt.

To highlight the reduction in RTM shifts by our transformations alone, Figure 7 presents only those benchmarks where rtmst or rtm-slt always reduce shifts. On average for these benchmarks, the rtm-slt and isl-rtm-slt configurations reduce RTM shifts by 41.6% and 53.3% respectively. The rtmst reduces the number of shifts in 9 cases by an average of 26% (maximum up to 49% in the gemm kernel). In the remaining kernels, the optimizer either marginally improves or worsens the number of shifts i.e.,  $\leq \pm 2\%$  (doitgen and advection) or returns the identity schedule (no change). This is in line with the description of the schedule optimizer in Sec. III-B where we explain how we only transform potentially beneficial programs and leave others unaffected. The only kernel where *rtmst* increases the number of shifts by a mere 2% is advection. Our analysis of the code suggests that this is due to the conflicting optimization demands of the memory accesses in the SCoP statement which could be resolved by either enabling layout transformations or running isl before *rtmst* (to split the loop nest and enable optimization).

By enabling the data layout transformation, the schedule optimizer (*rtm-slt*) further reduces the number of RTM shifts by 12% (maximum up to 83% in *seidel-2d*). While the additional shifts reduction in *rtm-slt* mostly stems from the data layout transformation, in some specific cases layout transformation also enables schedule transformations for efficient shifts reduction (e.g., in *fdtd-2d* and *advection*).

The impact of the isl affine scheduler [19], alone, on the RTM shifts, is arbitrary. To demonstrate this, Fig. 8 presents only those benchmarks where the isl scheduler always affects RTM shifts, either positively or negatively. It may reduce the number of RTM shifts by as much as 85% (e.g., in diffusion) or exacerbate them by more than 100% (e.g., in gramschmidt). This is expected because the scheduling algorithm tries to maximize parallelism and locality with no regard to RTM shifts (cf. Section II-B5). For the experimental results in Fig. 6-8, we run the scheduler with all possible options and select the best configuration (the isl implemented pluto [15] variant + schedule\_whole\_component) [27], in terms of the RTM shifts. Close analysis of the kernels where the isl scheduler minimized the RTM shifts reveals that the reduction in shifts either comes from loop-fusion (as in the case of *diffusion*) or loopreordering (e.g., in genver). In both cases, the transformed code maximizes memory accesses to the same DBC location, i.e., all n accesses to a DBC-location are performed before moving to the next location in some or all arrays, thus reduces the number of RTM-shifts.

In kernels *bicg, gramschmidt* and *syr2k, isl* exacerbates the number of RTM shifts. The RTM scheduler, if enabled after *isl* in the pipeline, improves the *isl* results in the majority of the cases but still in some kernels the number of shifts is higher compared to the baseline.

*Isl-rtmst* reduces the RTM shifts by an average 13.7% which is 11.4% less compared to *isl*. Some interesting kernels to analyze are the *gemver*, *threemm*, *trmm*, *twomm* where the isl scheduler moves the data flow dependencies from inner to outer loops and enables the RTM scheduler to split and alternate the inner loops. In some cases, such as *symm* and *twomm*, both *rtmst* and *isl* when applied separately do not mitigate the RTM shifts. However, together they reduce the number of shifts by 14% and 26% respectively. The *isl* optimized code does not improve the number of RTM shifts but it splits the outer-loop, in the case of *symm* for example, which allows the *rtmst* to alternate the inner loop.

*Isl-rtm-slt* combines the impact of the individual gains of each configuration. More importantly, the optimized schedule of this configuration complements the locality and parallelism benefits of the isl scheduler with RTM shifts optimizations. On average, the shifts reduction compared to the baseline

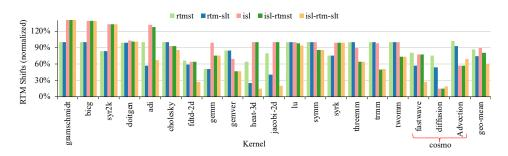


Figure 8. Normalized results of RTM shifts reduction in different configurations. All results are normalized to the baseline *identity* configuration. The figure presents only those kernels where the isl scheduler affects the RTM shifts.

translates to 29.5% which is (3.5%, -8.5%, 27.3%, and 15.8%) better compared to (*rtmst*, *rtm-slt*, *isl*, and *isl-rtmst*) respectively. More importantly, it significantly increases the optimization coverage, that is, the ratio of the number of kernels where shifts are minimized to the total number of kernels. The *isl-rtm-slt* mitigates shifts in 62.5% of the cases which is (25%, 12.5%, 31.3%, and 15.6%) better compared to (*rtmst*, *rtm-slt*, *isl*, and *isl-rtmst*) respectively.

#### C. RTM Performance Analysis

Fig. 9 presents the impact of shifts reduction on the RTM latency (smaller is better). On average, the improvement (geometric mean across all reported benchmarks) in latency for all configurations (*rtmst*, *rtm-slt*, *isl*, *isl-rtmst* and *isl-rtm-slt*) is (5.9%, 13.1%, 3.8%, 7.1% and 17.9%) respectively.

*Rtmst* alone reduces the RTM latency by up to 22% (in the *heat-3d* and *gemm* kernels). Interestingly, the absolute shift savings in different applications not necessarily directly correlate with the RTM latency reduction. For instance in *rtmst*, the shifts reduction in the *gemm* kernel (with respect to the baseline) is higher compared to that of the *heat-3d* kernel. However, for the same configuration, the RTM latency improvements are comparable (22% in both cases). Our analysis of results suggests that this is due to the higher number of per-access shifts in the *heat-3d* kernel compared to that of the *gemm* kernel in their identity schedules. *Rtm-slt* further reduces the latency of the *heat-3d* kernel by 24%.

*Isl* latency results generally show a similar trend to the shifts reduction in Fig. 8. The kernel *gramschmidt* displays an interesting behavior with only 17% increase in the RTM latency compared to a more than 100% increase in the RTM shifts. This kernel mostly references similar or consecutive locations in memory (bearing on average 1 shift per 4 accesses). As a result, although *isl* exacerbates the number of shifts significantly, the impact on the RTM latency is not as severe. *Isl-rtm-slt* clearly shows that except in isolated cases, it outperforms all other configurations and can improve the RTM access latency by as much as 52.6% in *heat-3d*, and 48.2% in *diffusion*. As for the COSMO kernels alone, the significant reduction in RTM shifts (61.3% on average) improves the RTM latency by an average 35.4% (in the best configuration i.e., *isl-rtm-slt*).

# D. RTM Energy Consumption Analysis

Fig. 10 reports the normalized RTM energy consumption (smaller is better) of all configurations compared to the baseline. On average (geometric mean), the gain in energy consumption for (rtmst, rtm-slt, isl, isl-rtmst and isl-rtm-slt) is (12.1%, 28.6%, 8.6%, 17.4% and 39.8%) respectively. The reduction in the RTM energy consumption is due to the simultaneous improvements in both the leakage energy and the dynamic energy. While the improvement in the dynamic energy comes from the reduction in the RTM shifting operations, the gain in the leakage energy consumption stems from a shorter execution time. For *rtmst*, the average leakage energy reduction is 5.9% while for isl-rtm-slt it is 17.9%. Similar to our results analysis in Sec. IV-B, isl-rtm-slt combines the benefits of all other configurations and reduces more energy compared to others. For instance, in the heat-3d kernel, the isl configuration itself does not affect the number of RTM shifts and hence its energy consumption, however, it enables transformations that lead to 85.3% reduction in the RTM energy consumption compared to 35.6% alone by the rtmst configuration. For the COSMO kernels, the RTM energy consumption is reduced by a significant 67.1% (geometric mean). For the *diffusion* kernel alone, the significant reduction in the RTM shifting operations (81%) reduces its runtime by 48.2% (cf. Fig. 9) and its energy consumption by 81.3%.

Compared to other memory technologies, there are plenty of works that demonstrate that RTMs are significantly more energy-efficient than SRAM, STT-MRAM, and DRAM and can improve the energy consumption by more than  $3 \times [8]$ , [12], [18], [28], [29].

#### E. Impact on Code Size and Compilation Time

The code size of the *rtmst* increases by an average of 25% across all benchmarks which is 16% higher than the code size of the *isl* configuration. For the polybench kernels alone, the code size compared to the baseline increases by 8.2% which is 2.8% less than the code size of the *isl*. For the COSMO kernels, the *rtmst* increases the code size by  $1.9 \times$  compared to the identity schedule while the *isl* reduces the code size by 9.5%. The reason is that the isl scheduler fuses multiple loop nests while the RTM scheduler alternates every loop nest separately, increasing code size.

As for the compilation time, overall, there is no measurable difference in *isl-rtmst* and *isl* as shown in Fig. 11. The

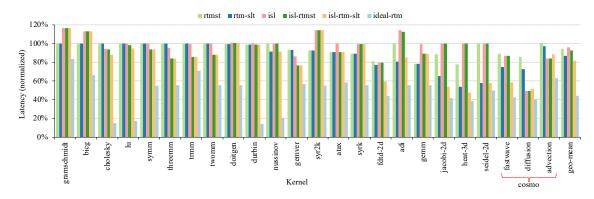


Figure 9. Impact of the schedule and layout transformations on the overall latency/runtime. All results are normalized to the baseline *identity* configuration. The ideal random access (accesses require no shifts) RTM gives a lower bound on the latency.

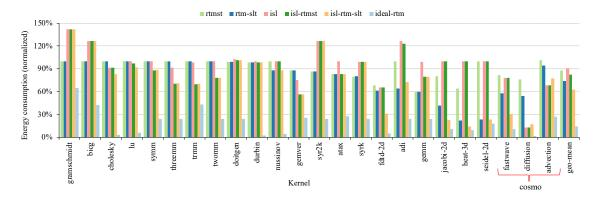


Figure 10. RTM energy consumption in various configurations. All results are normalized to the baseline *identity* configuration. The ideal random access (accesses require no shifts) RTM configuration gives a lower bound on the energy consumption.

*rtmst* configuration slightly increases the compilation time. However, except in isolated cases such as *diffusion* and *heat-3d*, this increase in compilation time is negligible. Our analysis of the source code suggests that the compilation time for *rtmst* increases because it treats loop nests separately while the *isl* and *isl-rtmst* configurations operate on fused loops, when possible, making them slightly faster.

# V. RELATED WORK

Racetrack memory has been evaluated across the memory hierarchy for different application domains and different system setups. Owing to its unprecedented density, Park et al. [30] evaluated RTM as an SSD replacement in a graph processing application and observed not only a significant boost in performance but also up to 90% reduction in energy consumption. As main memory, RTM has reportedly outperformed isocapacity DRAM in terms of performance (49%) and energy consumption (75%) [28], [29]. When explored at the lastlevel cache, RTM demonstrated significant improvements in performance (25%), energy (1.4 $\times$ ), and area (6.4 $\times$ ) [12], [31]. Similar trends have been shown at lower cache levels [32], at gpu-register files [33], [34], and for RTM-based scratchpad memories [18], [35]. Exploiting its physical properties, recent works have also proposed RTM based logic devices [36] and in-memory acceleration of neural networks [37].

The shift operations in RTM can lead to errors that can be eliminated using correction techniques such as [38], [39].

In addition, the significant performance and energy gain in RTM-based systems is strictly dependent on the number of RTM shifts. If not handled properly, these shift operations can degrade the RTM performance by up to  $26 \times$  compared to an iso-capacity SRAM [8] and can consume more than 50% of the energy [40]. Various hardware and software solutions have been proposed in the past for efficient handling of the RTM shift operations. Among them, memory request-reordering, data swapping, preshifting and intelligent data and instruction placement have shown good promise [13], [31], [34], [35], [41]-[45]. Since the architectural optimizations add to the design complexity of RTM controllers, software optimizations such as data placement and high-level transformations are highly desirable but, unfortunately, less explored. To the best of our knowledge, Khan et al. [18], [46] is the only work where the authors explore manual loop and layout transformations to mitigate the number of RTM shifts for the tensor contraction operations and give suggestions for code generation. However, no real efforts have been made to develop more general and automatic compilation frameworks for RTM-based systems.

The polyhedral model is vastly used for automatic optimization/parallelization of programs [15], [47]–[50] and is used in various source-to-source and IR-to-IR compilers, e.g., Pluto [15], CHiLL [51], Polly [9], [52], GRAPHITE [53], URUK [54], and the polyhedral extension of the IBM's XL compiler suite [55], and as underlying model for higher-

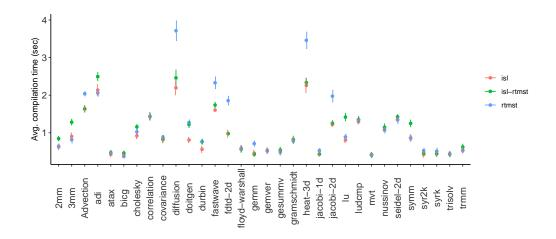


Figure 11. Average compilation time (in seconds) of different configurations for all benchmarks

level domain-specific languages, e.g., in TeML [56] and TensorComprehensions [57]. While most of these tools focus on improving parallelism and temporal/spatial locality for multi-core architectures, some of them attempt to optimize for more specific platforms including to GPUs [58], [59], FPGAs [60], memory hierarchy [61], [62], systolic arrays [63], or application domains such as stencils [64] and tensors [65]. In this work, we extend the polyhedral optimizer Polly, to generate efficient codes for RTMs by maximizing successive accesses to the same or nearby locations.

# VI. CONCLUSIONS

We introduce RTM-specific program transformations in the polyhedral compilation framework Polly to reduce the amount of RTM shifts required by a program execution. The shift optimization comes from reordering the memory accesses and/or transforming the data layout in the RTM. We explain how the schedule optimizer identifies potential optimization targets and modifies the schedule in a way that eliminates longer (overhead) shifts. In kernels where data dependencies prohibit schedule transformations, we show how data layout transformation can effectively reduce RTM shifts. We empirically demonstrate that our optimizations effectively reduce RTM shifts both with and without the Polly default affine scheduler. However, when applied together, our optimizer not only preserves the optimizations of the affine scheduler but also exploits the optimizations it enables for RTMs. The jointly optimized solution improves the RTM shifts by up to 85% (average 41%), which improves the performance, and energy consumption by an average of 17.9% and 39.8% respectively. We believe our framework will pave the way for RTMs to go mainstream and attract the architectural community to investigate hardware-software co-optimization for RTMs. Our work contributes and fits within larger efforts to architect hardware and software abstractions for emerging computing systems [66].

# **ACKNOWLEDGMENTS**

This work was partially funded by the German Research Council (DFG) through the TraceSymm project CA 1602/4-1, the Cluster of Excellence 'Center for Advancing Electronics Dresden' (cfaed), the Swiss National Science Foundation under the Ambizione program (grant PZ00P2168016), and ARM Holdings plc and Xilinx Inc in the context of Polly Labs.

#### REFERENCES

- J. F. Scott, *Ferroelectric memories*. Springer Science & Business Media, 2013, vol. 3.
- [2] H.-S. P. Wong, S. Raoux, S. Kim, J. Liang, J. Reifenberg, B. Rajendran, M. Asheghi, and K. Goodson, "Phase change memory," vol. 98, 12 2010.
- [3] F. Hameed et al., "Performance and energy-efficient design of stt-ram last-level cache," *IEEE Transactions on Very Large Scale Integration* (VLSI) Systems, vol. 26, no. 6, pp. 1059–1072, June 2018.
- [4] H. P. Wong et al, "Metal-oxide rram," Proceedings of the IEEE, vol. 100, no. 6, pp. 1951–1970, June 2012.
- [5] S. Parkin and S.-H. Yang, "Memory on the Racetrack," vol. 10, pp. 195–198, 03 2015.
- [6] K. Sudan, K. Rajamani, W. Huang, and J. B. Carter, "Tiered memory: An iso-power memory architecture to address the memory power wall," *IEEE Trans. Comput.*, vol. 61, no. 12, pp. 1697–1710, Dec. 2012. [Online]. Available: https://doi.org/10.1109/TC.2012.119
- [7] R. Bläsing et al., "Magnetic racetrack memory: From physics to the cusp of applications within a decade," *Proc. of the IEEE*, pp. 1–19, 2020.
- [8] R. Venkatesan et al., "Stag: Spintronic-tape architecture for gpgpu cache hierarchies," in *Proceeding of the 41st Annual International Symposium* on Computer Architecuture, ser. ISCA '14. IEEE, 2014, p. 253–264.
- [9] T. Grosser, H. Zheng, R. Aloor, A. Simbürger, A. Größlinger, and L.-N. Pouchet, "Polly-polyhedral optimization in llvm," in *Proceedings of the First International Workshop on Polyhedral Compilation Techniques (IMPACT)*, vol. 2011, 2011, p. 1.
- [10] L.-N. Pouchet et al., "Polybench: The polyhedral benchmark suite," URL: http://www. cs. ucla. edu/pouchet/software/polybench, 2012.
- [11] M. Baldauf et al., "Operational convective-scale numerical weather prediction with the cosmo model: Description and sensitivities," *Monthly Weather Review*, vol. 139, no. 12, pp. 3887–3905, 2011.
- [12] R. Venkatesan et al., "Tapecache: A high density, energy efficient cache based on domain wall memory," in *Proceedings of the 2012 ACM/IEEE International Symposium on Low Power Electronics and Design*, ser. ISLPED '12. New York, NY, USA: ACM, 2012, pp. 185–190.
- [13] A. A. Khan et al., "Shiftsreduce: Minimizing shifts in racetrack memory 4.0," ACM TACO, vol. 16, no. 4, pp. 1–23, 2019.
- [14] S. Girbal et al., "Semi-automatic composition of loop transformations for deep parallelism and memory hierarchies," *International Journal of Parallel Programming*, vol. 34, no. 3, pp. 261–317, Jun 2006. [Online]. Available: https://doi.org/10.1007/s10766-006-0012-3
- [15] U. Bondhugula et al., "A practical automatic polyhedral parallelizer and locality optimizer," in *Proceedings of the 29th ACM SIGPLAN Conference on Programming Language Design and Implementation*, ser. PLDI '08. New York, NY, USA: ACM, 2008, pp. 101–113. [Online]. Available: http://doi.acm.org/10.1145/1375581.1375595

- [16] S. Verdoolaege, S. Guelton, T. Grosser, and A. Cohen, "Schedule trees," in International Workshop on Polyhedral Compilation Techniques, Date: 2014/01/20-2014/01/20, Location: Vienna, Austria, 2014.
- [17] S. Verdoolaege, "isl: An integer set library for the polyhedral model," in *Mathematical Software – ICMS 2010*, pp. 299–302.
- [18] A. A. Khan, N. A. Rink, F. Hameed, and J. Castrillon, "Optimizing Tensor Contractions for Embedded Devices with Racetrack Memory Scratch-pads," in *Proc. of the 20th Int. Conf. on Languages, Compilers,* and Tools for Embedded Systems, ser. LCTES 2019, 2019, pp. 5–18.
- [19] O. Zinenko et al., "Modeling the conflicting demands of parallelism and temporal/spatial locality in affine scheduling," in *Proc. of the 27th International Conference on Compiler Construction*, ser. CC 2018, p. 3–13. [Online]. Available: https://doi.org/10.1145/3178372.3179507
- [20] T. Henretty et al., "A stencil compiler for short-vector simd architectures," Proc. of the Int. Conference on Supercomputing, 06 2013.
- [21] T. H. Dadzie et al., "Sa-spm: An efficient compiler for security aware scratchpad memory (invited paper)," in *Proceedings of the 20th ACM SIGPLAN/SIGBED International Conference on Languages, Compilers, and Tools for Embedded Systems*, ser. LCTES 2019, p. 57–69.
- [22] S. Gueron, "A memory encryption engine suitable for general purpose processors," Cryptology ePrint Archive, Report 2016/204, https://eprint. iacr.org/2016/204.
- [23] D. KAPLAN, J. POWELL, and T. WOLLER, "Amd memory encryption," White Paper, 2016.
- [24] A. A. Khan, F. Hameed, R. Bläsing, S. Parkin, and J. Castrillon, "Rtsim: A cycle-accurate simulator for racetrack memories," *IEEE Computer Architecture Letters*, vol. 18, no. 1, pp. 43–46, Jan 2019.
- [25] S. Mittal, R. Wang, and J. Vetter, "Destiny: A comprehensive tool with 3d and multi-level cell memory modeling capability," *Journal of Low Power Electronics and Applications*, vol. 7, no. 3, 2017.
- [26] "Cosmo," http://www.cosmo-model.org, accessed: 2020-01-06.
- [27] S. Verdoolaege, "Integer set library: Manual," Tech. Rep., 2020.
- [28] Q. Hu, G. Sun, J. Shu, and C. Zhang, "Exploring main memory design based on racetrack memory technology," in *Proc. of the 26th edition on Great Lakes Symposium on VLSI*. ACM, 2016, pp. 397–402.
- [29] D. Wang, L. Ma, M. Zhang, J. An, H. H. Li, and Y. Chen, "Shiftoptimized energy-efficient racetrack-based main memory," *Journal of Circuits, Systems and Computers*, vol. 27, no. 05, p. 1850081, 2018.
- [30] E. Park et al, "Accelerating graph computation with racetrack memory and pointer-assisted graph representation," in 2014 Design, Automation Test in Europe Conference Exhibition (DATE), March 2014, pp. 1–4.
- [31] Z. Sun et al., "Cross-layer racetrack memory design for ultra high density and low power consumption," in 2013 50th ACM/EDAC/IEEE Design Automation Conference (DAC), May 2013, pp. 1–6.
- [32] H. Xu et al., "Fusedcache: A naturally inclusive, racetrack memory, dual-level private cache," *IEEE Trans. on Multi-Scale Comp. Systems*, vol. 2, no. 2, pp. 69–82, April 2016.
- [33] S. Wang et al., "Performance-centric register file design for gpus using racetrack memory," in 2016 21st Asia and South Pacific Design Automation Conference (ASP-DAC), Jan 2016, pp. 25–30.
- [34] M. Mao, W. Wen, Y. Zhang, Y. Chen, and H. Li, "An energy-efficient gpgpu register file architecture using racetrack memory," *IEEE Transactions on Computers*, vol. 66, no. 9, pp. 1478–1490, 2017.
- [35] H. Mao et al., "Exploring data placement in racetrack memory based scratchpad memory," in 2015 IEEE Non-Volatile Memory System and Applications Symposium (NVMSA), Aug 2015, pp. 1–5.
- [36] Z. Luo, A. Hrabec, T. P. Dao, G. Sala, S. Finizio, J. Feng, S. Mayr, J. Raabe, P. Gambardella, and L. J. Heyderman, "Current-driven magnetic domain-wall logic," *Nature*, vol. 579, no. 7798, pp. 214–218, 2020.
- [37] Z. Chen et al., "Dwmacc: Accelerating shift-based cnns with domain wall memories," ACM Trans. on Emb. Comp. Systems (TECS), vol. 18, no. 5, pp. 1–19, 2019.
- [38] G. Mappouras, A. Vahid, R. Calderbank, and D. J. Sorin, "Greenflag: Protecting 3d-racetrack memory from shift errors," in 2019 IEEE/IFIP Int. Conf. on Dep. Sys. and Networks (DSN), 2019, pp. 1–12.
- [39] S. Ollivier, D. Kline, R. Kawsher, R. Melhem, S. Banja, and A. K. Jones, "Leveraging transverse reads to correct alignment faults in domain wall memories," in 2019 49th Annual IEEE/IFIP International Conference on Dependable Systems and Networks (DSN). IEEE, 2019, pp. 375–387.
- [40] C. Zhang et al., "Quantitative modeling of racetrack memory, a tradeoff among area, performance, and power," in *The 20th Asia and South Pacific Design Automation Conference*, Jan 2015, pp. 100–105.
- [41] E. Atoofian, "Reducing shift penalty in domain wall memory through register locality," in Proc. of the 2015 Int. Conf. on Compilers, Architecture and Synthesis for Embedded Systems, ser. CASES '15, pp. 177–186.

- [42] D. Wang, L. Ma, M. Zhang, J. An, H. Li, and Y. Chen, "Shift-optimized energy-efficient racetrack-based main memory," *Journal of Circuits, Systems and Computers*, vol. 27, pp. 1–16, 09 2017.
- [43] A. A. Khan et al., "Generalized data placement strategies for racetrack memories," in *Proceedings of the 2020 Design, Automation and Test in Europe Conference (DATE)*, ser. DATE '20, pp. 1502–1507.
- [44] X. Chen et al., "Efficient data placement for improving data access performance on domain-wall memory," *IEEE Tran. on Very Large Scale Integration (VLSI) Systems*, vol. 24, no. 10, pp. 3094–3104, Oct. 2016. [Online]. Available: https://doi.org/10.1109/TVLSI.2016.2537400
- [45] J. Multanen et al., "SHRIMP: Efficient Instruction Delivery with Domain Wall Memory," in *Proc. of the Int. Symposium on Low Power Electronics* and Design, ser. ISLPED '19, July 2019.
- [46] A. A. Khan, N. A. Rink, F. Hameed, and J. Castrillon, "Optimizing tensor contractions for embedded devices with racetrack and dram memories," ACM Trans. Embed. Comput. Syst., 2020. [Online]. Available: https://doi.org/10.1145/3396235
- [47] P. Feautrier and C. Lengauer, "Polyhedron model," *Encyclopedia of parallel computing*, pp. 1581–1592, 2011.
- [48] P. Feautrier, "Some efficient solutions to the affine scheduling problem. i. one-dimensional time," *International Journal of Parallel Programming*, vol. 21, no. 5, pp. 313–347, Oct 1992.
- [49] P. Feautrier, "Some efficient solutions to the affine scheduling problem part ii multidimensional time," *International Journal of Parallel Pro*gramming, vol. 21, 01 1997.
- [50] P. Boulet, A. Darte, G.-A. Silber, and F. Vivien, "Loop parallelization algorithms: From parallelism extraction to code generation," *Parallel Comput.*, vol. 24, no. 3-4, pp. 421–444, May 1998.
- [51] C. Chen et al., "Chill: A framework for composing high-level loop transformations," USC Computer Science, Tech. Rep., 2008.
- [52] T. Grosser, A. Groesslinger, and C. Lengauer, "Polly performing polyhedral optimizations on a low-level intermediate representation," *Parallel Processing Letters*, vol. 22, no. 04, 2012.
- [53] S. Pop, A. Cohen, C. Bastoul, S. Girbal, G.-A. Silber, and N. Vasilache, "Graphite: Polyhedral analyses and optimizations for gcc," in *Proceedings of the 2006 GCC Developers Summit.* Citeseer, 2006, p. 2006.
- [54] S. Girbal, N. Vasilache, C. Bastoul, A. Cohen, D. Parello, M. Sigler, and O. Temam, "Semi-automatic composition of loop transformations for deep parallelism and memory hierarchies," *International Journal of Parallel Programming*, vol. 34, pp. 261–317, 06 2006.
- [55] L. Renganarayana et al., "Compact multi-dimensional kernel extraction for register tiling," in *Proceedings of the Conference on High Performance Computing Networking, Storage and Analysis*, 2009, pp. 1–12.
- [56] A. Susungi et al., "Meta-programming for cross-domain tensor optimizations," in *Proceedings of the 17th ACM SIGPLAN International Conference on Generative Programming: Concepts and Experiences*, ser. GPCE 2018, pp. 79–92.
- [57] N. Vasilache et al., "Tensor comprehensions: Framework-agnostic high-performance machine learning abstractions," arXiv preprint arXiv:1802.04730, 2018.
- [58] M. M. Baskaran et al., "Automatic c-to-cuda code generation for affine programs," in *International Conference on Compiler Construction*. Springer, 2010, pp. 244–263.
- [59] S. Verdoolaege et al., "Polyhedral parallel code generation for cuda," ACM Trans. on Arch. and Code Opt. (TACO), vol. 9, no. 4, p. 54, 2013.
- [60] L.-N. Pouchet et al., "Polyhedral-based data reuse optimization for configurable computing," in *Proc. of the ACM/SIGDA int. symposium* on Field programmable gate arrays. ACM, 2013, pp. 29–38.
- [61] S. Girbal et al., "Semi-automatic composition of loop transformations for deep parallelism and memory hierarchies," *International Journal of Parallel Programming*, vol. 34, no. 3, pp. 261–317, 2006.
- [62] U. Bondhugula, "Compiling affine loop nests for distributed-memory parallel architectures," in *Proc. of the Int. Conf. on High Perf. Computing, Networking, Storage and Analysis*, Nov 2013, pp. 1–12.
- [63] J. Cong and J. Wang, "Polysa: polyhedral-based systolic array auto-compilation," in 2018 IEEE/ACM International Conference on Computer-Aided Design (ICCAD). IEEE, 2018, pp. 1–8.
- [64] V. Bandishti et al., "Tiling stencil computations to maximize parallelism," in SC'12: Proceedings of the International Conference on High Performance Computing, Networking, Storage and Analysis. IEEE, 2012, pp. 1–11.
- [65] R. Gareev et al., "High-performance generalized tensor operations: A compiler-oriented approach," ACM TACO, vol. 15, no. 3, p. 34, 2018.
- [66] J. Castrillon et al., "A hardware/software stack for heterogeneous systems," *IEEE Transactions on Multi-Scale Computing Systems*, vol. 4, no. 3, pp. 243–259, Jul. 2018.